All Projects

Sail Magazine ran an article by Charles Mason "Updating a Classic," in the section on Commissioning 2001. Sail Magazine, April 2001.

#76, **S/V Alida**

Update: Alida was sold. A **2010 look** at the same boat.(22Aug2010)



Just prior to Rework Nov 2008



After external Rework Jan 2010

	INTERIOR TEAK PAINTING 2013		CHAIN PLATES 2014	ENGINE COOLING REWORK 2014
REPLACING FM RADIO-2013		INTERIOR POLISH 2013	2014	





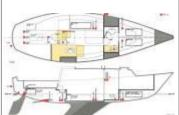
Teak Work 2011



2013



Center Board Rework 2012



P30 Drawing 2013



Heat Exchanger Cleaning-In Place



Sunbrella Cover

for Achilles

Inflatable

2012



Emergency RUDDER Repair 2012



Teak Work 2012



Data Marine Wind Vane Repair (Third time) 2013



Hull #29



Oh what a sink!



Cir Hatch



Emergency Tiller Handle



Main Sail Refurbish



Mainsail Furler



Helm Seat



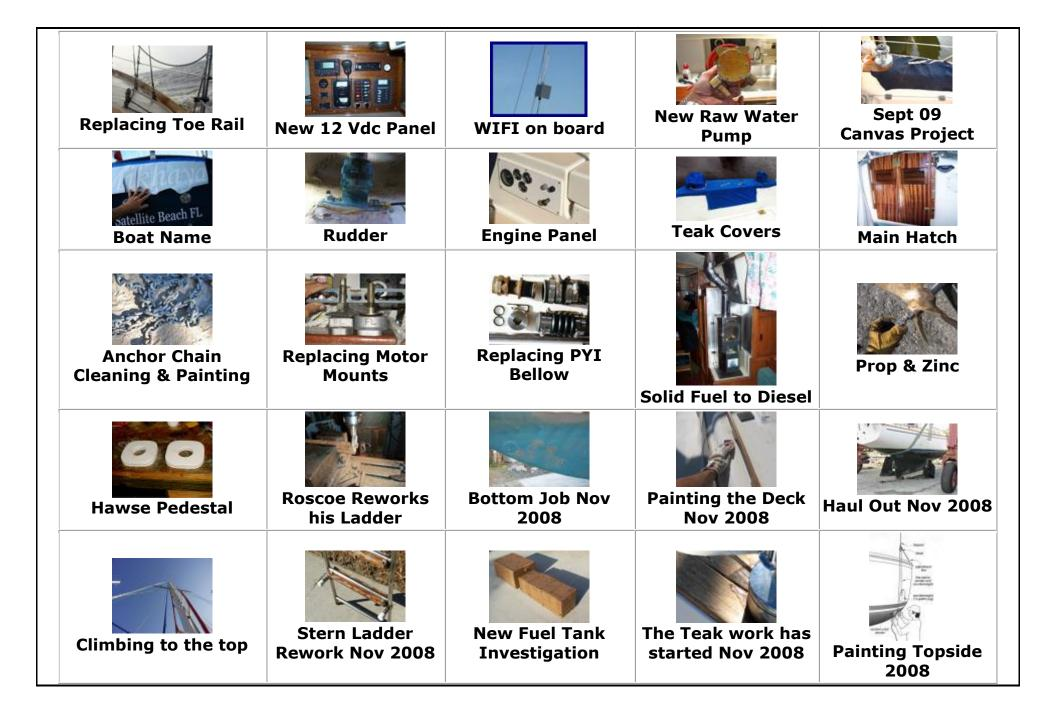
Centerboard Pin




Drive Saver

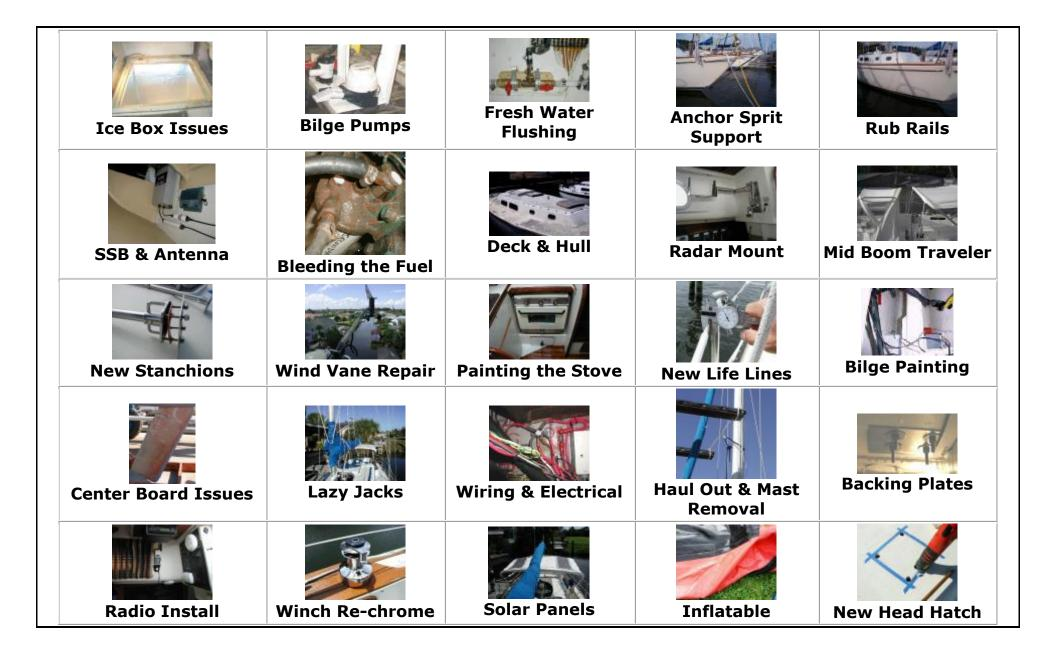


Installing Davits











D&R MARINE

Rudy Nickerson at <u>**D&R Marine**</u>
Rudy supplied some info on what he has available for the Pearson 35

<u>Item list</u>

Rudder weight ~ 180 lbs Center Board weight ~220 lbs Has the Mast Step Upper/Lower Sea Hood Mold \$550



Projects by Roscoe

Roscoe undertook an extensive 1 year upgrade to his P35. He documented each step, mostly my photographs. His boat is presently for sale in St. Petersburg, FL (Aug 2010)



<u>Page</u>	<u>Page</u>	<u>Page</u>	Page	<u>Page</u>	<u>Page</u>	Page	<u>Page</u>	<u>Page</u>	<u>Page</u>
1	2	3	4	5	6	7	8	9	10
In the Beginning Cabinet Rework & Modifications Cabinet Doors & Teak Rework Companion Way Tables Doors & Tables & Lockers Handrails SSB Cabinet	W30 Engine Rebuild Transmission Engine Generator Fuel Tank Engine Generator	Bow Work Bow Winch	Marine Engine Exhaust Engine Fuel Tank	Engine Control Stand Radar Support Stand DC Electrical Panel Compass Cockpit Shower Original Traveler	Salon	Pluming Hot Water Heater	Insulating the Ice Box Cleats Formica Stations	Propane	Finishing Up Wind Generator Mount Winches Chain Plates Radar Display Wet Locker Deck Lights

	New ID Plate		
	New Pole		

Engine Maintenance

Fuel Filter Replacement

Changing the Oil

Cleaning the Raw Water Filter

Cleaning the Fuel Tank



Pump Impeller Replacement

Replacing the Engine Zinc

Oil Cooler Information

Rebuilding a Westerbeke 30









Removing the Engine



Rebuilding Process



Putting it all back in the Boat



Aligning it all up



Speaking of Engines
Why not just take out the engine and use a "kicker."

P35 in Trinidad & Tobago, West Indies					
	another example				

Westerbeke W30 overhaul in Voyager, a 1977 Allied Seawind Mark II ketch



Voyager Write up

A4 replaced with a Yanmar 3YM30



• Referring to the "new stuff" dated <u>12/28/06</u>, Sun Dancer has about 1000 pounds of lead ingots in the bilge.

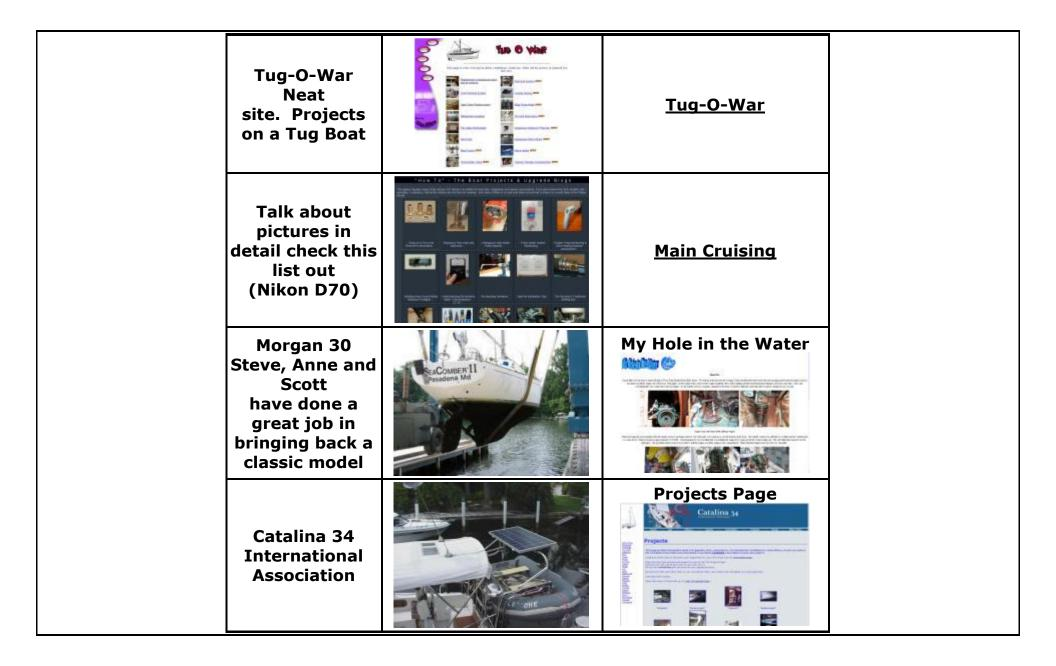
- When I acquired Sun Dancer, the bilge was a mess of oily sludge. I removed and cleaned all of the ingots and replaced them.
- See the pile under the rudder. (picture 1)
- When I acquired Sun Dancer (hull #4), it was flooded up to the seat cushions with rain/snow and oil.
- I scrapped the Atomic 4 and replaced it with a Yanmar 3YM30 because I intended to do long distance cruising. We put 3300 miles and 900 hours on it last winter.
- It was an easy replacement for me, a retired marine engineer. I did all the work myself. Minor modification of the engine foundation, but complete rearrangement and renewal of all plumbing (water, fuel, exhaust).
- I had to increase the propeller pitch and made a new shaft.
 -Ray Schmidt

•

A4 Rebuild Repowering

Off Site Links for Boat Projects

Project	Description / Picture	Link & Location		
National Triton Sailing Site Maintenance Page	Witness II. Ad Gazera Transchause Witness To being in the control of the control	AMANUTE ACCE. BAS STATULATES BAS STATULATES AND STATULATES		



ZORA		<u>S /V ZORA</u> Mariner 39' Sloop	
Mast & Boom Painting		glissando	
Replacement of the Atomic 4 Engine	Engine cavity after extraction of A4.	BoatU.S. Presents Excerpts From GOOD OLD BOAT Soil calling after all chace years!	
Mother Load of Boat Projects	If you can't find a picture of DIY Boat Project here, no one has ever done it	1981 C&C Landfall 38	
Winterizing Sea Dragon	Claire & Garner Bennett out of Alexandria, VA	Pearson 367	

			1
	maintain a wonderful web site for the The Pearson 365 & 367 Garner has	Sea Dragon	
Best Pictures of All Boat Projects Replacing Through-Hulls and Seacock	Main Cruising has done a wonderful job of presenting a picture process of how to install Through Hulls		
Traditional Stuffing Box	Main Cruising has done a wonderful job of presenting a picture process of how to replace the flax packing		
PSS Shaft Seal Installation	Main Cruising has done a wonderful job of presenting a picture process of how to install the PSS Shaft Seal		
Public Journal	Log of the Sailing Vessel Cindy's Island This is the chronicle (projects) of the adventures of the sailing vessel Cindy's Island and her crew, Cindy and Gray	Hanse 342	

Pearson
323 Projects

Pearson
424 Projects

Pearson
424 Projects

Pat Noordsij & Dave Jones